# 115092

#### Inductive sensor

IIA2010SFROG/10m



# 

# $\epsilon$

Product characteristics				
Electrical design		PNP; (Self-monitoring system)		
Output function		normally open / closed; (selectable)		
Sensing range	[mm]	10		
Housing		Threaded type		
Dimensions	[mm]	M30 x 1.5		
Electrical data				
Connection at circuit amplifier		yes		
Switching amplifiers		Connection to F400 control monitor or as 2-wire DC DNP		
Operating voltage	[V]	1036 DC		
Reverse polarity protection		no		
Outputs				
Electrical design		PNP; (Self-monitoring system)		
Output function		normally open / closed; (selectable)		
Max. voltage drop switching output DC	[V]	6.5		
Minimum load current	[mA]	5		
Max. leakage current	[mA]	1.5		
Permanent current rating of switching output DC	[mA]	100		
Switching frequency DC	[Hz]	30		
Short-circuit protection		no		
Overload protection		no		

## 115092

#### **Inductive sensor**



IIA2010SFROG/10m

Monitoring range							
Sensing range	[mm]	10					
Real sensing range Sr	[mm]	10 ± 10 %					
Operating distance	[mm]	08.1					
Accuracy / deviations							
Correction factor		steel: 1 / stainless steel: 0.7 / brass: 0.4 / aluminum: 0.3 / copper: 0.2					
Hysteresis	[% of Sr]	115					
Switch-point drift	[% of Sr]	-1010					
Operating conditions							
Ambient temperature	[°C]	-2580					
Protection		IP 67					
Tests / approvals							
EMC		IEC 801-2		level 4			
		IEC 801-3		level 3			
		IEC 801-4		level 4			
		IEC 801-5		level 2			
Mechanical data							
Housing		Threaded type					
Mounting		flush mountable					
Dimensions	[mm]	M30 x 1.5					
Thread designation		M30 x 1.5					
Material		brass nickel-plated; PBT					
Displays / operating ele	ements						
Display		Switching status		1 x LED, yellow			
Accessories							
Items supplied		lock nuts: 2					
Remarks							
Pack quantity		1 pcs.					

## 115092

#### **Inductive sensor**

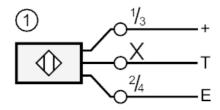
IIA2010SFROG/10m

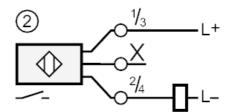


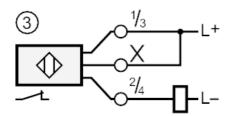
#### **Electrical connection**

Cable: 10 m, PVC;  $3 \times 0.5 \text{ mm}^2$ 

#### Connection







1 = connection to F400 2 = Connection 2-wire DC 3 = Connection 2-wire DC

Core colors:

BK = black BN = brown BU = blue