IG5179

Inductive sensor

IGA2005SFROG/V4A/6M



Article no longer available - archive entry 80 58 LED

(€

| Product characteristics | | | |
|---|------|--|--|
| Electrical design | | PNP; (Self-monitoring system) | |
| Output function | | normally open / closed; (selectable) | |
| Sensing range | [mm] | 5 | |
| Housing | | Threaded type | |
| Dimensions | [mm] | M18 x 1 | |
| Electrical data | | | |
| Connection at circuit amplifier | | yes | |
| Switching amplifiers | | Connection to F400 control monitor or as 2-wire DC DNP | |
| Operating voltage | [V] | 1036 DC | |
| Reverse polarity protection | | no | |
| Outputs | | | |
| Electrical design | | PNP; (Self-monitoring system) | |
| Output function | | normally open / closed; (selectable) | |
| Max. voltage drop switching output DC | [V] | 6.5 | |
| Minimum load current | [mA] | 5 | |
| Max. leakage current | [mA] | 1.5 | |
| Permanent current rating of switching output DC | [mA] | 100 | |
| Switching frequency DC | [Hz] | 80 | |
| Short-circuit protection | | no | |
| Overload protection | | no | |

IG5179

Inductive sensor

IGA2005SFROG/V4A/6M



| Monitoring range | | | | | |
|--------------------------|-----------|--|---------|--|--|
| Sensing range | [mm] | 5 | | | |
| Real sensing range Sr | [mm] | 5 ± 10 % | | | |
| Operating distance | [mm] | 04.05 | | | |
| Accuracy / deviations | | | | | |
| Correction factor | | steel: 1 / stainless steel: 0.7 / brass: 0.4 / aluminum: 0.3 / copper: 0.2 | | | |
| Hysteresis | [% of Sr] | 115 | | | |
| Switch-point drift | [% of Sr] | -1010 | | | |
| Operating conditions | | | | | |
| Ambient temperature | [°C] | -2580 | | | |
| Protection | | IP 67 | | | |
| Tests / approvals | | | | | |
| EMC | | IEC 801-2 | level 4 | | |
| | | IEC 801-3 | level 3 | | |
| | | IEC 801-4 | level 4 | | |
| | | IEC 801-5 | level 2 | | |
| Mechanical data | | | | | |
| Housing | | Threaded type | | | |
| Mounting | | flush mountable | | | |
| Dimensions | [mm] | M18 x 1 | | | |
| Thread designation | | M18 x 1 | | | |
| Material | | stainless steel (1.4571/316Ti); PBT | | | |
| Displays / operating ele | ements | | | | |
| Display | | Switching status 1 x LED, yellow | | | |
| Accessories | | | | | |
| Items supplied | | lock nuts: 2 | | | |
| Remarks | | | | | |
| Pack quantity | | 1 pcs. | | | |
| | | | | | |

IG5179

Inductive sensor

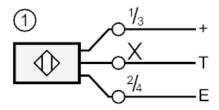
IGA2005SFROG/V4A/6M

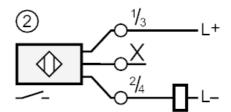


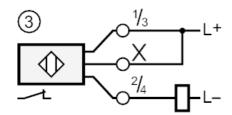
Electrical connection

Cable: 6 m, PVC; 3 x 0.5 mm²

Connection







1 = connection to F400 2 = Connection 2-wire DC 3 = Connection 2-wire DC

Core colors:

BK = black BN = brown BU = blue