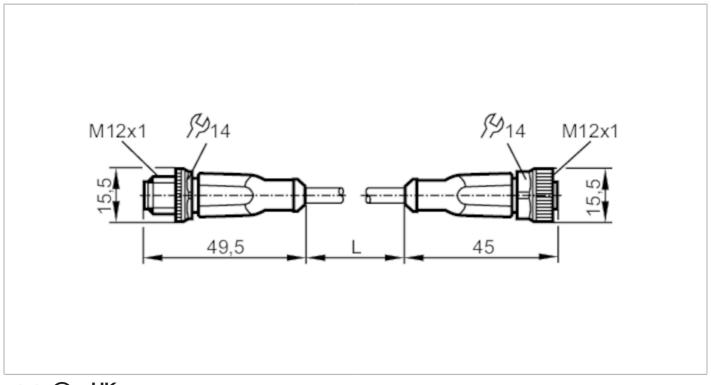
EVW180

Connection cable

VDOGH040SCS0010T04STGH040SCS







| Application | | |
|---|------|--|
| Special feature | | Free from silicone; Halogen-free; Gold-plated contacts; Drag chain suitability |
| Application | | welding applications |
| Free from silicone | | yes |
| Electrical data | | |
| Operating voltage | [V] | < 250 AC / < 300 DC |
| Protection class | | II |
| Max. current load total | [A] | 4 |
| Operating conditions | | |
| Ambient temperature | [°C] | -2590 |
| Ambient temperature (moving) | [°C] | -2590 |
| Storage temperature | [°C] | -2555 |
| Storage humidity | [%] | 10100 |
| Other climatic conditions for storage according to stated class | | 1K22/ DIN 60721-3-1 |
| Protection | | IP 65; IP 67; IP 68; IP 69K |
| Mechanical data | | |
| Weight | [g] | 341.2 |
| Materials | | housing: TPU orange; Sealing: FKM |
| Material nut | | brass, anti-spatter |
| Drag chain suitability | | yes |

EVW180

Connection cable

VDOGH040SCS0010T04STGH040SCS



| Drag chain suitability | bending radius for flexible use | min. 10 x cable diameter |
|------------------------|---------------------------------|--|
| | travel speed | max. 3.3 m/s for a horizontal travel length of 5 m and max. acceleration of 5 m/s ² |
| | bending cycles | > 2 Mio. |
| | torsional strain | ± 180 °/m |

| Remarks | | |
|---------------|-----------------------|--|
| Remarks | without label holders | |
| Pack quantity | 1 pcs. | |

Electrical connection - plug


Connector: 1 x M12, straight; coding: A; Locking: brass, anti-spatter; Contacts: gold-plated; Tightening torque: 0.6...1.5 Nm



Electrical connection

Cable: 10 m, PUR, Halogen-free, grey, \emptyset 4.9 mm; not irradiated (can be recycled); resistant to welding sparks; 4 x 0.34 mm² (42 x \emptyset 0.1 mm)

Connection



Electrical connection - socket

Connector: 1 x M12, straight; coding: A; Locking: brass, anti-spatter; Contacts: gold-plated; Tightening torque: 0.6...1.5 Nm



EVW180

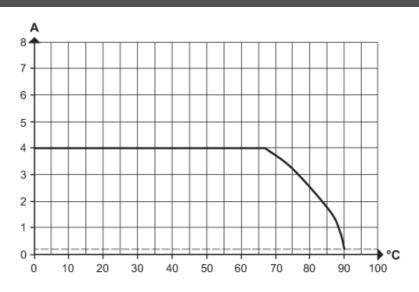
Connection cable

VDOGH040SCS0010T04STGH040SCS



Diagrams and graphs

characteristic line for derating



Derating Imax * 0.8 (DIN EN 60512-5-2)

- X Ambient temperature [°C]
- Y Current [A]